



## You don't work in one fixed position, so neither should your torch rest.

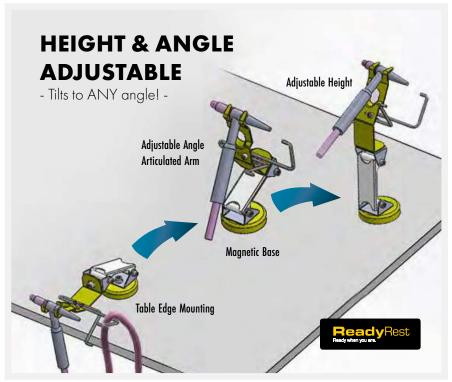
PATENT PENDING

The height and angle adjustable ReadyRests attach securely to any steel surface for safe and convenient holding of your torch and cable for full access while you work. The unique adjustable cable hanger provides cable control for safety, and ease of handling.

Store your torch on the ReadyRest to prevent damage and create a clean, organized work area.







#### Features:



DEEP BEND for extra-secure torch holding.



ROUNDED EDGES prevent scratching.




ADJUSTABLE CABLE HANGER holds cable "slack" for safety and reduced wrist fatigue.

Part No.	Model	Description	Height (in)	Weight (lb)
MRT100	Basic	TIG Torch Rest with Cable Hanger	7.5	1.9
MRT200	Adjustable	TIG Torch Rest with Cable Hanger, Adjustable Height	7 ~ 12	2.8

<sup>\*</sup> Pliers, Torches and Grinders shown are not included.

# TIG TORCH RESTS





Part No.	Model	Description	Height (in)	Weight (lb)
MRT300	Deluxe	TIG Torch Rest with Cable Hanger and Accessory Plate with Canister, Adjustable Height	7 ~ 12	3.5

## The most space-saving model in the ReadyRest $^{\text{\tiny{TM}}}$ line!

When every inch of space on your work surface is utilized, the Table Edge Torch Rest holds your torch at the table edge, out-of-the-way, yet easy to access quickly.







FILLER ROD PARKING

SPACE-SAVING, EASY ACCESS.

Part No.	Description	Height (in)	Weight (lb)
MRT50	Table Edge Mount TIG Torch Rest with Cable Hanger	5.5	1.2

<sup>\*</sup> Pliers, Torches and Grinders shown are not included.












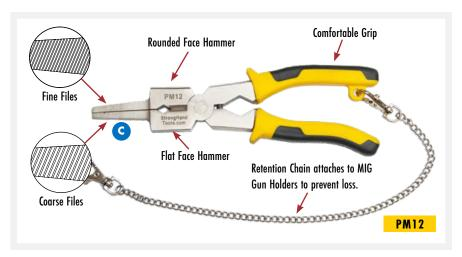
Part No.	Model	Description	Height (in)	Weight (lb)
MRM100	Basic	MIG Torch Rest with Cable Hanger & Accessory Plate	6	2.1
MRM200	Adjustable	MIG Torch Rest with Cable Hanger & Accessory Plate, Adjustable Height	7 ~ 12	3.5

\* Pliers, Torches and Grinders shown are not included.

### **Deluxe MIG Pliers**



Part No.	Length (in)	Weight (lb)
PM 12	8.5	0.8



# **MIG TORCH RESTS**



# This deluxe MIG Rest includes the Park N' Snip feature!

Cut your MIG wire to the ideal length without taking off your gloves! Get a precise cut every time, without guesswork.

Insert your MIG Pliers through the two slots, rest your nozzle on the parking plate, and snip. Now you can easily trim the wire to the ideal length for better weld control.







Part No.	Model	Description	Height (in)	Weight (lb)
MRM300	Deluxe	MIG Torch Rest with Cable Hanger & Deluxe Accessory Plate, Adjustable Height	7 ~ 12	4

<sup>\*</sup> Pliers, Torches and Grinders shown are not included.



# UNIVERSAL RESTS


## MIG, TIG, ELECTRODE HOLDER...ONE SIZE FITS ALL

The Universal Rests hold your MIG or TIG Torch, or Electrode Holder. The Stainless Steel housing is angle-adjustable, with an adjustable keeper plate inside for secure, customizable holding.

Position and store your MIG, TIG torches and Electrode Holder securely and conveniently for easy access, and to prevent damage to gun and tips.







Part No.	Model	Description	Height (in)	Weight (lb)
MRD80	Basic	Universal Rest with Cable Hanger	6	2.5
MRD90	Adjustable	Universal Rest with Cable Hanger & Accessory Plate, Adjustable Height	7 ~ 12	3.9

<sup>\*</sup> Pliers, Torches and Grinders shown are not included.

# **GRINDER REST**

Store your costly 6" or 7" Grinder on this New Grinder Rest to prevent damage, maximize valuable space, and create an organized work area.











Store Wrench Hold Disc Part Storage

Part No.	Description	Weight (lb)
MGH600	Grinder Rest with Adjustable Cable Hanger, Anti-tipping Plate with Part Storage, Height & Angle Adjustable	6
MGH4510	Magnetic Base Model	2.4
MGK53	C-Clamp Base Model w/ Adaptor Plate	2.2

<sup>\*</sup> Also see two Grinder Rests: MGH4510, and MGK53 from StrongHandTools.com.

<sup>\*</sup> Pliers, Torches and Grinders shown are not included.



## The ABC Rule for greater work quality - Always Be Comfortable while welding.

This affordable, fully adjustable Arm Rest with the fully articulated arm, supports your extended arm while working. Steady your arm or hand, for greater weld control and reduced fatigue.



The 2-section Articulated Arm is height adjustable [slide up or down the support column A] and swivels quickly and easily for work in precise locations.

The comfortable, generously sized arm cup **B** turns in a 360° arc for complete freedom in positioning, and instant re-positioning.


Place the sturdy, anti-tipping, magnetic base plate con any steel surface and level by adjusting the two leveling bolts.



Part No.	Description	Overall Height (in)	Articulated Arm Height Range (in)	Articulated Arm Reach (in)	Weight (lb)
ARA18	Articulated Arm Rest	15	6 ~ 15	0 ~ 12.5	4.9

## Be comfortable while welding, and perform precision work by having the right tools in your shop.

This affordable, fully adjustable Wrist Rest has solid steel construction for durability and optimal stability. "Carry" your MIG or TIG torch smoothly along the 11" travel length of the Stainless Steel Rest Bar.



The Rest Bar is height adjustable [slide up or down the support column A].

Place the sturdy, anti-tipping, magnetic base plate **B** on any steel surface and level by adjusting the two leveling bolts.

For space-saving storage, remove the Rest Bar G from the adjustment column for vertical docking.

An important addition to any welding setup. Steady your wrist for accurate welding and greater work quality with less fatigue.



Part No.	Description	Overall Height (in)	Rest Bar Height Range (in)	Rest Bar Length (in)	Weight (lb)
ARW16	Adjustable Wrist Rest	18.5	0 ~ 18.5	11	5.8



# PLASMA CUTTING TRAY





The Plasma Cutting Tray supports 100 lb, on a 18" x 28" cutting surface with 14 reversible / replaceable steel slats. Generous 1.8" width between cutting slats provides ample space for hold-down clamping. Slats remain secured in place when tray is folded.

Cut, clamp and fixture on one convenient mobile work station at the ideal, uniform working height.

Part No.	Cutting Area (in)	Holding Capacity (lb)	Weight (lb)
TPL3021	18 x 28	100	33
TPLK3021	14 Reversible / Replaceab	10	



The fold-out Plasma Cutting Tray easily folds down flat against the Rhino Cart® when not in use.



We recommending using BuildPro $^{@}$  Inserta Pliers, to clamp down workpieces on the tray. \* See product details at: www.StrongHandTools.com.

## THE TOP 10 PRODUCTS OF 2018!



Heavy Duty Adjust-O Magnet Square, 90 lbs. pull force Part No. MSA46-HD The results are in!

These are the "TOP
PERFORMERS" welders
and fabricators relied on to
help them work efficiently
and accurately in 2018.



MagTab Tool
Part No. MFT10



Utility Clamp, 12.5" capacity
Part No. UM125



Round Nose Pliers
Part No. PR115



Pipe Pliers
Part No. PG114V



Swivel Pad Pliers
Part No. PR115S



Magnetic Grasshopper Part No. AGH230



Adjust-O Dual Switch Magnet
Part No. MS2-80



Corner Magnet, Twin Pack
Part No. MST327









10

Magnetic V-Pad Kit
Part No. MVDF44



POSITION, CLAMP, and FIXTURE accurately for higher quality welding and fabrication.

Visit StrongHandTools.com for details on the full line of Strong Hand Tools® products:













### Contact Us:

800.989.5244 / 1.562.949.8625 www.stronghandtools.com sales@stronghandtools.com Santa Fe Springs, CA 90670 U.S.A.

© 2018-2019 Strong Hand Tools. All Rights Reserved.



Find us on Facebook

<sup>\*</sup> All product, product specifications and data are subject to change without notice to improve reliability, function, design or otherwise. Please check online for updated information and details. Strong Hand Tools is not responsible for typographical or printers' errors.